

Back to School, Back to Basics

SUMMER SERIES - SUMMER 2023 JULY 25TH SONYA FOOR

Technology

MyLaurelRidge

Student Gmail

Canvas

Zoom

Microsoft Office 365/Google Docs

WEPA Printing on Campus

Respondus

Student Information System (SIS)

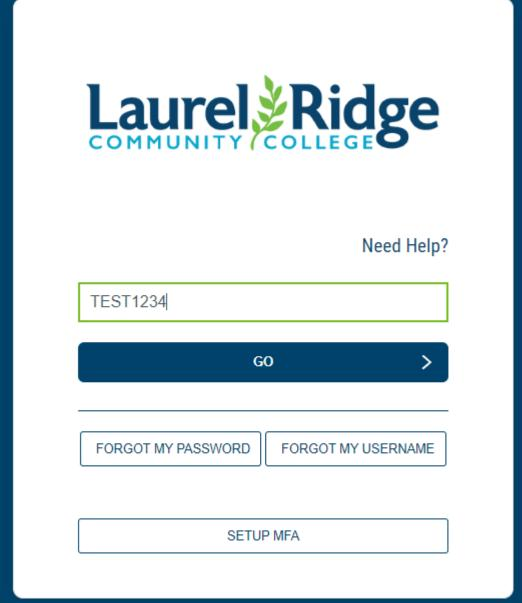
Navigate Student

Academic Support for all these things!


Multi-Factor Authentication




https://laurelridge.edu/tec hsupport/multi-factorauthentication-mfa-setupfor-students/




MyLaurelRidge – the GATEWAY to EVERYTHING!





Student Gmail – CHECK IT!

YOURUSERNAME @email.vccs.edu



PRO TIP: Put your student email address on your RESUME! The .edu notifies employers immediately that you are a student!

Canvas for Classes



Canvas

My Courses - syllabi, assignments, homework submission



Dashboard



Account













Published Courses (11)



Foundations of
Life Science
(NAS 2)

Laurel Ridge NAS 2 ORG
LF298.NAS2.ORG







Building with Canvas: Student Tutorial

Building with Canvas

Welcome to Building with Canvas! This course is a great way to learn how to use Canvas as a student. As you progress through this course, you will complete several modules that you can access directly from the buttons below: Start Here | Canvas Help | Student Handbook |







Access self-paced orientation materials in modules.

Access the Canvas help guides, video tutorials, and other resources. Access the student handbook for college policies and procedures.













Welco

the bu









https://learn.vccs.edu/courses/107092

Tech Resources

Technology can play a big part in courses with an online component. We want to ensure you have all the tech resources you need to be successful in your courses. Please review the topics below for more information.

For multi-factor authentication (MFA) options, set-up guides, and videos, check out <u>laurelridge_edu/mfastudent</u>, For Dual Enrollment students, see <u>laurelridge_edu/mfastudent</u>, For equivalent MFA resources. For assistance with setting up or troubleshooting MFA, please email <u>mfahelp@laurelridge_edu</u>. If you are unable to access your MyLaurelRidge_account, please contact the **Enrollment Services Office at**540-686-7110 and they can assist you with your account and password recovery issues.

For other technical support resources, please visit laurelridge.edu/techsupport. 🖰





Using Zoom features, installing the app, testing equipment, and getting support

Download Respondus LockDown Browser for online test proctoring

RESPONDUS



Microsoft Office, web browsers, other software, troubleshooting, and more

VCCS Google for Education products including Gmail, Google Drive, and more

Get support from the Instructional Technology Office (ITO)

ZOOM for Synchronous Classes and Virtual Meetings

Zoom

Use Zoom to participate in online, real-time, interactive class meetings, and faculty office hours. In Zoom, you can share your computer screen, participate breakout rooms. But before we dig into any of the advanced Zoom features, let's start by reviewing the basics.

Test it Out

Join a test Zoom meeting → to test your internet connection, microphone/speakers, video, and familiarize yourself with the Zoom meeting controls. By joir also manually download the Zoom application →, including the Add-In for Outlook, Google Chrome Extension, and mobile app. You may find it in your appl

Watch a 10-minute video on using the Zoom Meeting Controls \implies in the Zoom Help Center \implies .

When using Zoom, be sure you're signing in with SSO using your VCCS username and password.

See also: Sign in to your VCCS Zoom account on a computer □

Microsoft Office – FREE account for creating documents!

Download Microsoft Office 365

Current VCCS students can download Microsoft Office 365 (Word, PowerPoint, Excel, OneNote, and others) for free.













Additional Resources

- Save a Microsoft Word file as a PDF →
- Convert a Google Docs file to Microsoft Word □
- Convert an Apple Pages file on a Mac to Microsoft Word □
- Make your Outlook email accessible to people with disabilities □
- Integrate free, high-quality, copyright-free images into Microsoft Office.

Google Docs – another option for documents!

Google Docs



Learn to edit and format a document.

- Applied Digital Skills Google Workspace: Docs Part 1 →
- 45 90 Minutes

Learn tools and settings for working in a document.

- Applied Digital Skills Google Workspace: Docs Part 2 □
- 45 90 Minutes

Google Slides



Learn presentation themes, text, and transitions using Google Slides.

- Applied Digital Skills Google Workspace: Slides Part 1 →
- 45 90 Minutes

Learn how to add photos, images, videos, and shapes to a presentation.

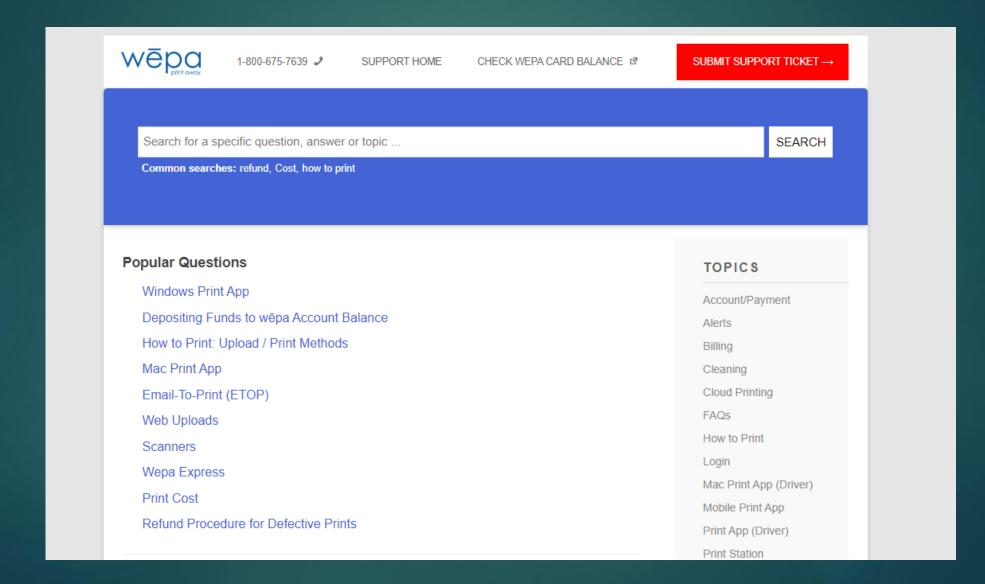
- Applied Digital Skills Google Workspace: Slides Part 2 →
- 45 90 Minutes

Learn how to add tables, diagrams, and charts, and share your presentation.

- Applied Digital Skills Google Workspace: Slides Part 3 →
- 45 90 Minutes

WEPA

https://support.wepanow.com/



Support for the Technology

Get Help

For questions or assistance with Canvas or other instructional technology, contact ITO by...

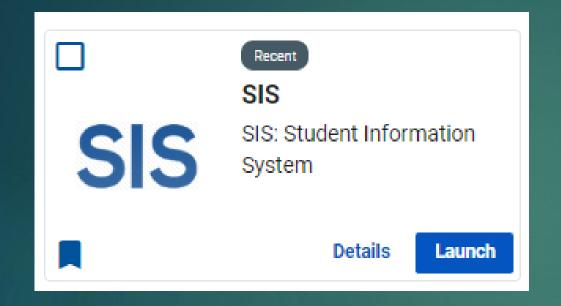
- Submitting an <u>ITO Help Request</u> ⇒
- Calling 540-868-7185

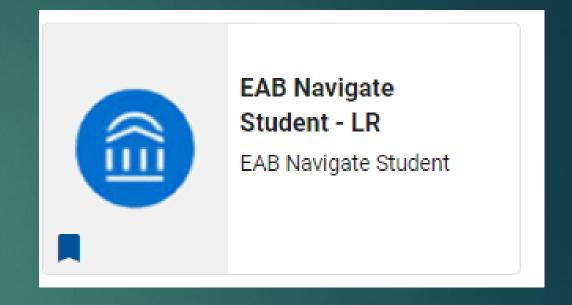
Support for Managing the Technology

Send email to: TutoringCenter@laurelridge.edu

Make an appointment for "Course Tutoring & Academic Success Coaching → Academic Skills / College Computing

SIS & EAB





Personal Data Register Courses Manage Finances

To-Do's
Making Appointments
Academic Planner





Sonya Foor Academic Success Coordinator sfoor@laurelridge.edu 540-869-0762